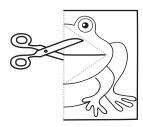
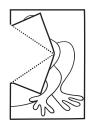
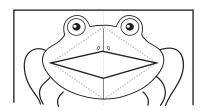
## Feed the Frog



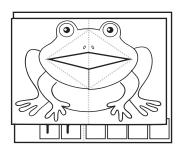
1. Fold the paper in half and cut the line.



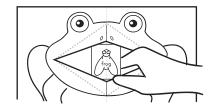
2. Fold the frog's mouth.



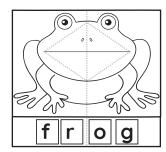
2. Make the mouth pop up by pushing it out from the back.



3. Glue the frog onto the "back" card. Be careful not to glue the mouth.

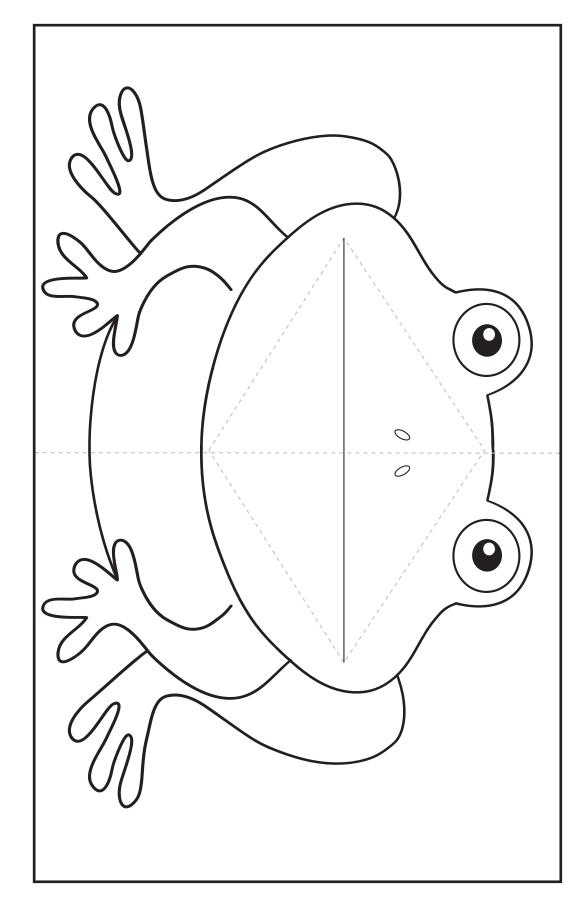


4. Place the card inside the mouth and say it.

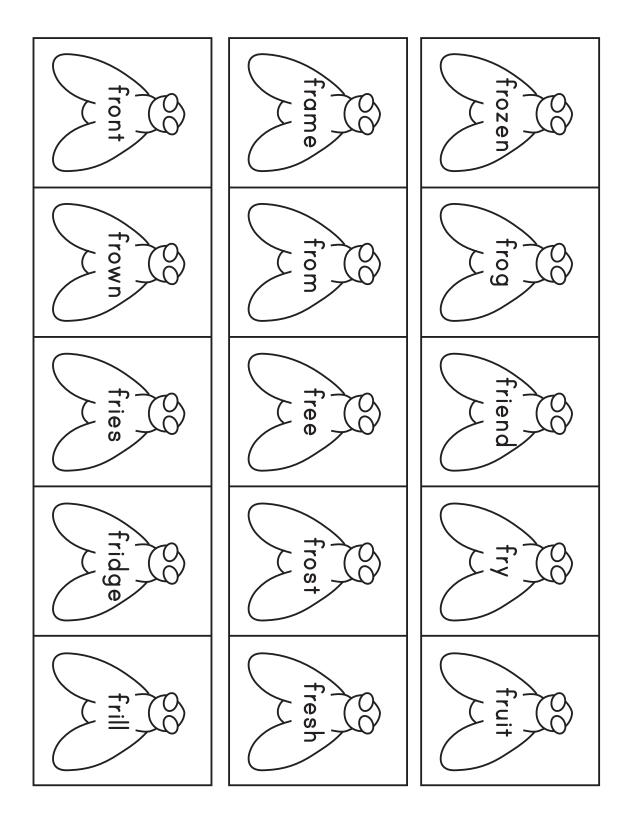


5. Close the frog's mouth and spell the word.





Copyright  $\bigodot$  by KIZCLUB.COM. All rights reserved.



 3	O	O	3	0
-•	S	0	<u>Q</u>	N
O	5	3	C	O
S	0	O	C	3
-•	3	O		0
<b>Q</b>	_	0	_	Q
	0			
0	8		3	0