Phonics Bingo

RULE 1

- 1. Hand out a bingo board to each child.
- 2. A teacher selects 25 words on the list and reads aloud each word.
- 3. Children place markers on squares or circle the words.

RULE 2

- 1. Cut out the picture cards and mix them.
- 2. A teacher pulls out a picture card and reads aloud.
- 3. Children find a word that belongs to the same word family. Place markers or circle the words.

Word List

sad	kid	fox
bag	pig	bun
dam	lip	rug
man	fin	gum
tap	fix	cut
cat	hit	mud
hen	job	pup
red	dog	cub
leg	top	
wet	dot	

sad	hen	fin	dog	bag
pig	hit	rug	bun	leg
tap	cut	FREE	red	dot
man	fix	mud	job	pup
dam	kid	top	gum	lip

bag	hit	mud	fix	man
cub	lip	rug	pig	tap
leg	gum	FREE	red	dot
wet	dog	fin	sad	dam
kid	fox	pig	cat	cut

bun	hen	top	dog	dam
man	gum	fox	cut	dot
mud	bag	FREE	fix	leg
pig	fin	tap	cub	red
kid	rug	sad	hit	cat

pup	sad	pig	mud	dam
tap	bag	rug	cat	leg
hen	cut	FREE	red	dot
wet	hit	dog	man	fox
fix	kid	top	bun	gum

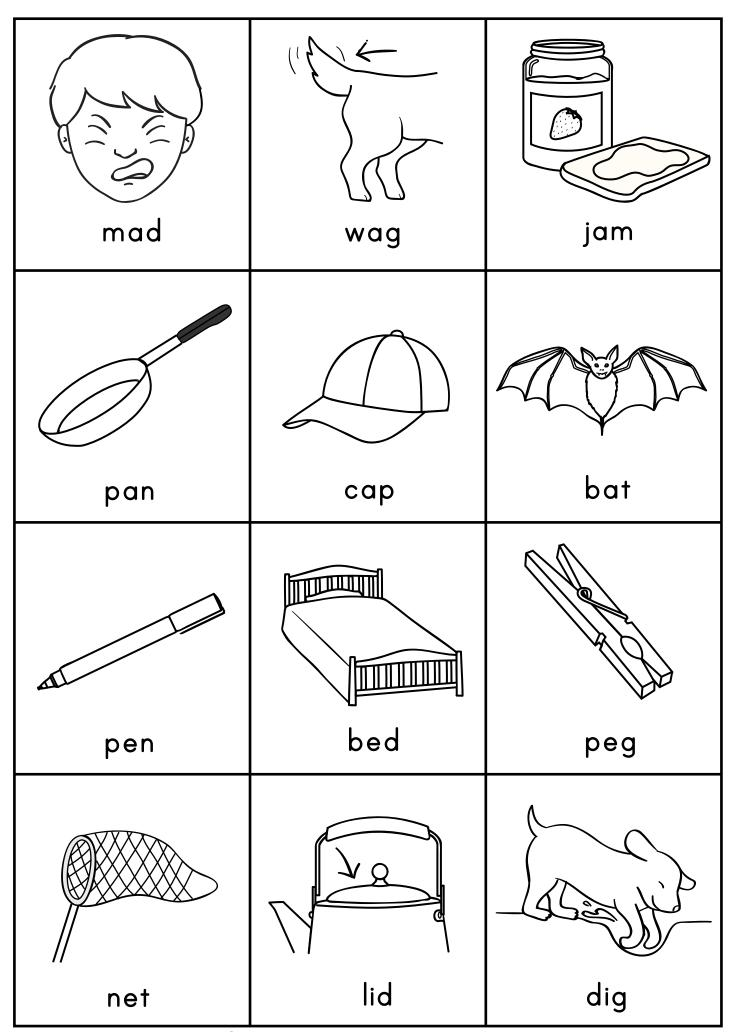
leg	hit	rug	tap	pig
man	fix	mud	dam	fox
dot	sad	FREE	hen	fin
cut	red	bun	pup	bag
wet	kid	lip	gum	cat

Choose the words on the list to make your own bingo board.


sad, bag, dam, man, tap, cat, hen, red, leg, wet, kid, pig, lip, fin fix, hit, job, dog, top, dot, fox, bun, rug, gum, cut, mud, pup, cub

PHONICS BINGO


	FREE	



Copyright © by KIZCLUB.COM. All rights reserved.



Copyright \bigodot by KIZCLUB.COM. All rights reserved.



Copyright © by KIZCLUB.COM. All rights reserved.