## **Phonics Bingo**

#### RULE 1

- 1. Hand out a bingo board to each child.
- 2. A teacher selects 25 words on the list and reads aloud each word.
- 3. Children place markers on squares or circle the words.

#### RULE 2

- 1. Cut out the picture cards and mix them.
- 2. A teacher pulls out a picture card and reads aloud.
- 3. Children find a word that belongs to the same word family. Place markers or circle the words.

# Word List

sad	kid	fox
bag	pig	bun
dam	lip	rug
man	fin	gum
tap	fix	cut
cat	hit	mud
hen	job	pup
red	dog	cub
leg	top	
wet	dot	

## PHONICS BINGO fin dog bag sad hen bun hit leg pig rug **FREE** dot red tap cut fix job mud man pup kid dam lip top gum

## PHONICS BINGO bag hit fix mud man cub lip tap pig rug **FREE** leg dot red gum dog sad dam fin wet kid fox pig cat cut

## PHONICS BINGO dog dam bun top hen fox dot gum cut man FREE fix mud bag leg fin cub red tap pig kid hit sad cat rug


## PHONICS BINGO dam sad mud pup pig bag leg tap cat rug **FREE** dot hen red cut fox dog hit wet man fix kid bun top gum

# PHONICS BINGO hit leg tap pig rug mud dam fix fox man **FREE** dot hen fin sad red bun bag cut pup kid lip wet gum cat

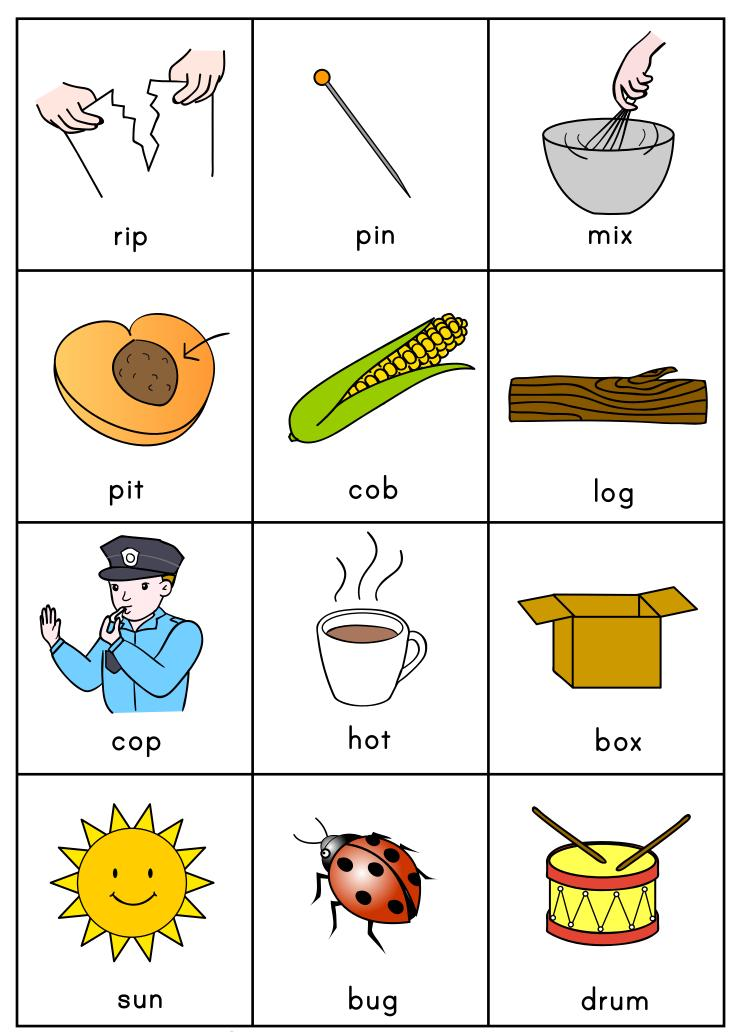
#### Choose the words on the list to make your own bingo board.

sad, bag, dam, man, tap, cat, hen, red, leg, wet, kid, pig, lip, fin fix, hit, job, dog, top, dot, fox, bun, rug, gum, cut, mud, pup, cub

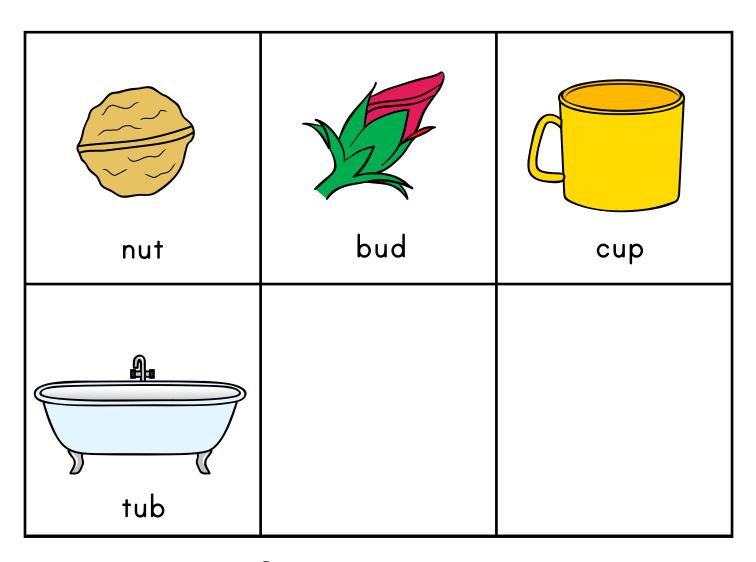
PHONICS BINGO					
		FREE			



Copyright © by KIZCLUB.COM. All rights reserved.



Copyright  $\bigodot$  by KIZCLUB.COM. All rights reserved.



Copyright © by KIZCLUB.COM. All rights reserved.